



## Welcome to HOTEL REVER

IN THIS HOTEL, NOT ONLY THE LUMINAIRES ARE SEMITRANSPARENT,

ALSO HALF OF THE STORY TAKES PLACE IN THE BRIGHT LIGHT,

WHILE THE OTHER HALF REMAINS IN THE DARK. THERE IS THIS FEMME FATALE,

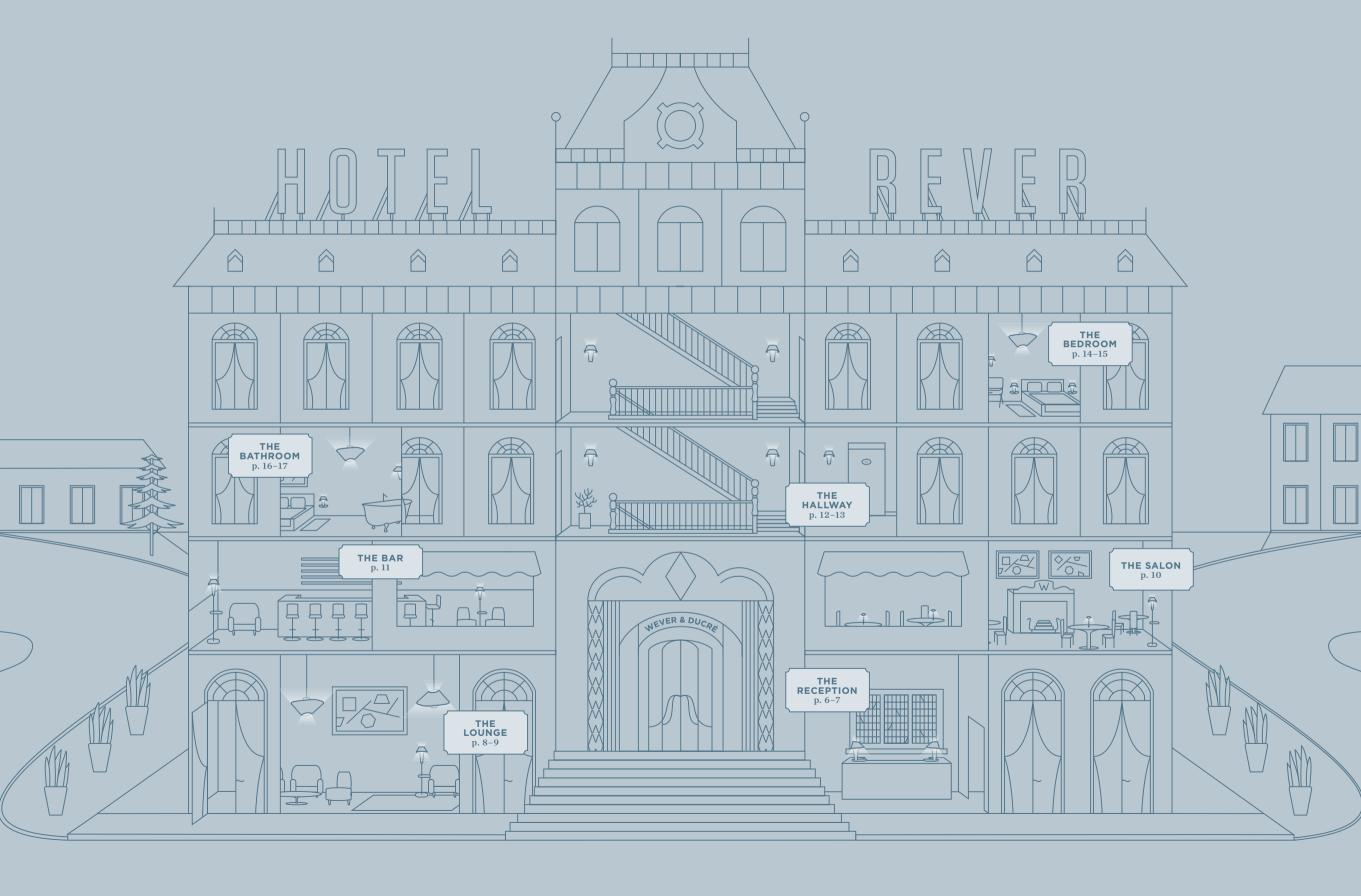
A MYSTERIOUS, TALL WOMAN WITH LONG RED HAIR. WHO IS SHE?

IS THE MAN WITH THE GREY BEARD ACTUALLY THE HOTEL BOSS, OR RATHER AN

UNDERCOVER SPY? WHAT IS THE DEAL WITH THE ATTRACTIVE YOUNG LADY?

THERE IS JUST A FINE LINE BETWEEN LIGHT AND OBSCURITY.

SEE FOR YOURSELF.





THE RECEPTION

**Sh**e made her way towards the reception. As she stepped into the light, her hair took on a fiery glow.


REVER TABLE

THE LOUNGE

Her glasses captured the light of the lamp hanging above her, hiding the expression in her eyes.

REVER SUSPENDED / REVER FLOOR





composed and keep her thoughts in the dark.

REVER DINING

THE BAR

In the bright light, she felt like she was reflecting someone else.

REVER FLOOR

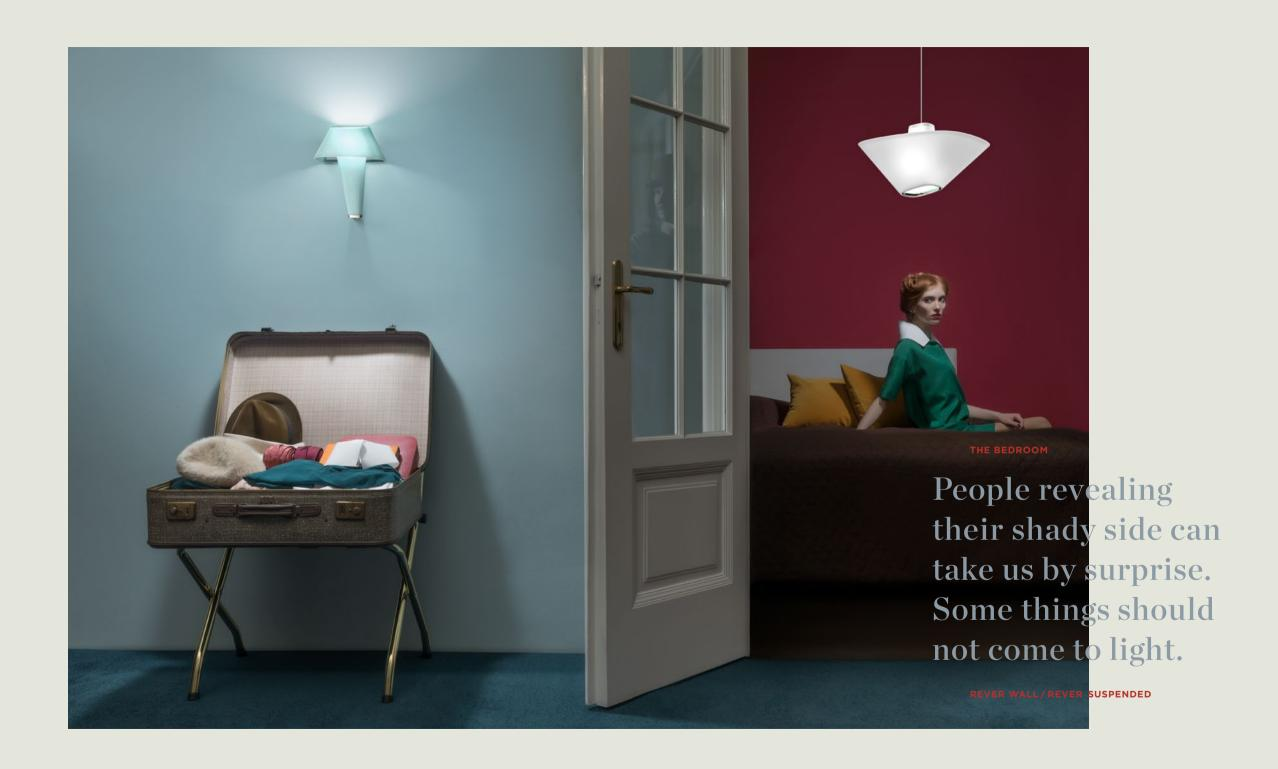




THE HALLWAY

The room was at the murky end of the hallway.
She has never been afraid of the dark anyways.

REVER WALL





THE BATHROOM

The colour of her hair looked even more intense in the illuminated room.
"Just like mine", she thought.

**REVER WALL** 

DESIGNER



THE ITALIAN ARCHITECT AND PRODUCT

DESIGNER MARCELLO ZILIANI LOVES
TO LOOK AT THINGS IN A DIFFERENT

LIGHT. WITH REVER, THE CREATIVE

MIND COMBINED TIMELESS DESIGN WITH

FUNCTIONALITY.

"I am strongly influenced by the late fifties and early sixties. That fascination might derive from some furniture my father had designed during that period, or the elegant, sophisticated ambiance conjured up by films and TV series set in that time", Ziliani states. Yet, the REVER collection appears timeless, almost futuristic – not least due to the unique materials.

"For the lamp body, we use a single piece of injection-moulded polycarbonate, a highly technical polymer very similar to glass. It looks amazing, is extremely robust, scratch- and temperature resistant." Ziliani particularly paid attention to the treatment of the luminaires surface. "We chose a texture inspired by delicate linens for the outer panels and an opaque, satin finish for all the inner surfaces. To achieve this effect, we laser-cut the surfaces of the moulds, which is a complex, cutting edge technology."

The shape of the diffusers in the collection is inspired by turn-ups on the collars of turtlenecks and the lapels of men's jackets. A single unit contains both the source of light and the lampshade that diffuses the light and makes it so captivating. The REVER luminaires create a warm atmosphere. "As the light passes through the body of the luminaire, it is filtered

and softened, taking on a certain depth and ambiance thanks to the material, texture and colour. Therefore, it generates a sensation of familiarity and wellbeing." The desire to combine a luminaire's primary function – giving light – with a secondary one was the inspiration behind Ziliani's designs. "I find the result very interesting, because the functional component – the valet tray – endows the different models with a certain expressive richness and distinctive personality."

The REVER colour palette allows achieving a rich, full lighting effect. "Light fixtures have two opposing states: on and off. Any colour study should take this fact into account. The solution has to deliver the best results, regardless of whether the luminaire is illuminated from outside when switched off, or by light it has generated itself when switched on", explains Ziliani.

Despite being a rather small-scaled object, a luminaire can have a significant impact on its surrounding environment. "For a designer, this represents a fantastic opportunity but also a serious responsibility. I really love working with light which, unlike other objects, is intangible and unpredictable, but I also find it intimidating at times."





## ENDLESS VARIATIONS

RESPONDING TO LIGHT, A LUMINAIRE HAS THE ABILITY TO ENTIRELY CHANGE

A ROOM'S ATMOSPHERE. REVER COMBINES EXTRAORDINARY DESIGN AND

EFFECTIVE ILLUMINATION WITH A FUNCTIONAL COMPONENT.



### GREAT VARIETY

Hang it on a wall, place it on a table or put it on the floor – REVER comes in a range of types and sizes, colours and finishes, thus allowing for a great variety of interior possibilities.



### MATERIAL MATTERS

Injection-moulded polycarbonate, processed with a cutting edge laser technology, complemented with rich, galvanic metal details makes for one high-quality product.



### TIMELESS DESIGN

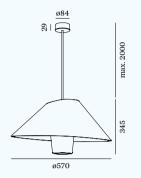
Inspired by a past era, still radiating a futuristic vibe, Marcello Ziliani created timeless luminaires that will provide every room with a sophisticated look you will love endlessly.

Pay a visit to weverducre.com/rever



### REVER SUSPENDED

### **CEILING SUSPENDED**





### 1.0

EED QA60 max. 15W | E27 metalized or painted ABS polycarbonate | hanging in both ways

## Lamp Body CODE 6521ETG 6521ESG 6521ECW 6521ECW 6521EAY 6521EHR

### **Mounting Detail**

CODE
C_
TA T
G_
D
В_

### Cable Colours

		COD
		_V
		_]

### OPTIONAL

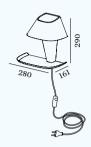
QA60 LED E27 13W dim

	CODE
2700K   1520lm	9003E131

### REVER WALL

### WALL SURFACE





### 1.0

 ← LED C35 or P25 max. 6W | E14 plated or powder coated steel polycarbonate

57	$\mathbf{X}$	(P)	IP20	$\Box$	1ko
P	$\sim$	いノ	II ZU		ING

Lamp Body	CODI
The same of the sa	6511CTG_
	6511CSG_
	6511CCW_
	6511CAY_
	6511CHR_

### **Tray Colours**

CODE	
C	
N	
G	
P	
W	
В	

### **OPTIONAL**

C35 LED E14 6W dim


		CODE
2700K	470lm	9003C101

### 1.1

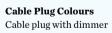
 ← LED C35 or P25 max. 6W | E14 plated or powder coated steel polycarbonate | incl. cable plug and dimmer

Lamp Body	CODI
	6511CTG
	6511CSG
	6511CCW
	6511CAY
	6511CHR_

### Tray Colours



1000



200

	CODE
	$_{-}W$
	_B
OPTIONAL	

C35 LED E14 6W dim

CODE 9003C101 2700K | 470lm

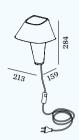




### REVER WALL

### WALL SURFACE





### 2.0

LED C35 or P25 max. 6W | E14 plated or powder coated steel polycarbonate

Lamp Body	COD
	6512CTG
	6512CSG
	6512CCW
	6512CAY
	6512CHR

### **Mounting Detail**

CODE	
C	
N	
G	
P	
W	
В	

### OPTIONAL

C35 LED E14 6W dim


	CODI
2700K   470lm	9003C10

### 2.1

► LED C35 or P25 max. 6W | E14
 plated or powder coated steel
 polycarbonate | incl. cable
 plug and dimmer

Lamp Body	CODE
	6512CTG
	6512CSG
	6512CCW
	6512CAY
	6512CHR

### **Mounting Detail**





### Cable Plug Colours

Cable plug with dimmer

CODE
$_{-}W$
_B

### **OPTIONAL**

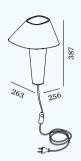
C35 LED E14 6W dim

	CODI
2700K   470lm	9003C10

### REVER TABLE

### **TABLE**






### 1.0

C LED QA60 max. 12W | E27
 plated or powder coated steel
 polycarbonate | incl. white cable for
 white tray otherwise black cable

Lamp Body	COD
	6501ETG
	6501ESG
	6501ECW
	6501EAY
	6501EHR

### **Tray Colours**



Cable plug with dimmer

		<b>—</b> ⊏
400	1000	

### **OPTIONAL**

QA60 LED E27 9W dim

CODE
2700K | 800lm 9003E132

### 2.0

LED QA60 max. 12W | E27 plated or powder coated steel polycarbonate | incl. black cable

☑ ☑ P20 ☐ 1.1kg ① 12

### Lamp Body CODE 6502ETG 6502ESG 6502ECW 6502ECW 6502EAY 6502EHR

### **Mounting Detail**



Cable plug with dimmer



### OPTIONAL

QA60 LED E27 9W dim

		CODE
2700K	800lm	9003E132

### REVER DINING

TABLE





### 1.0

□ LED 1.5W | 160 lm | 2700 K | touch dim | magnetic pole with additional base | rechargeable li-ion battery incl. usb charging | lights for 8 hours powder coated zink alloy | PMMA cable 1.5 m



### Lamp Body

COD
655184W-
655184B

### **OPTIONAL**

Magnetic flat plate to add to REVER DINING with magnetic fixation suitable to put under the table cloth powder coated steel

### **Tray Colours**

	CODE
	90019163
	90019164
***************************************	••••••
	- E1
12:	20

### **OPTIONAL**

A metal tray to add to REVER DINING with magnetic fixation powder coated steel

### **Tray Colours**

CODE
90019165
90019166



### REVER FLOOR

### FLOOR SURFACE



### 1.0 XS

DED QA60 max. 12W | E27
plated or powder coated steel
polycarbonate | incl. white cable for
white tray otherwise black cable



Lamp Body	CODE
	$6531ETG_{-}$
	6531ESG_
	6531ECW_
	6531EAY_
	6531EHR_

### **Mounting Detail**

CODE	
C	
N	
G	
P	
W	
В	

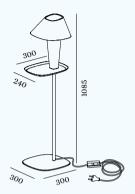
Cable plug with dimmer



### **OPTIONAL**

QA60 LED E27 9W dim

CODE
2700K | 800lm 9003E132




### 1.0 S

Ⅲ LED QA60 max. 12W | E27
plated or powder coated steel
polycarbonate | incl. white cable for
white tray otherwise black cable



Lamp Body	CODE
	$6532\mathrm{ETG}_{-}$
	6532ESG_
	6532ECW_
	6532EAY_
	6532EHR_

### **Mounting Detail**



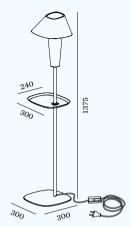
Cable plug with dimmer



### **OPTIONAL**

QA60 LED E27 9W dim

CODE
2700K | 800lm 9003E132




### 1.0 M

DED LED QA60 max. 12W | E27
plated or powder coated steel
polycarbonate | incl. white cable for
white tray otherwise black cable

☑ ☑ (P) IP20 □ 53

Lamp Body	CODE
	6533ETG_
	6533ESG_
	$6533ECW_{-}$
	$6533EAY_{-}$
	6533EHR_

### **Mounting Detail**



 $Cable\ plug\ with\ dimmer$ 



### **OPTIONAL**

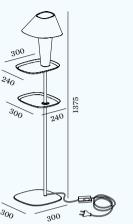
QA60 LED E27 9W dim

CODE 2700K | 800lm 9003E132



### REVER FLOOR

### FLOOR SURFACE



### 2.0 M

Ⅲ LED QA60 max.12W | E27 plated or powder coated steel polycarbonate | incl. white cable for white tray otherwise black cable



Lamp Body	CODE
	$6541\mathrm{ETG}_{-}$
	6541ESG_
	6541ECW_
	6541EAY_
•	6541EHR_

### **Mounting Detail**

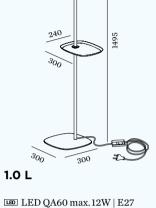
CODE	
C	
N	
G	
P	
W	
В	

Cable plug with dimmer



### **OPTIONAL**

QA60 LED E27 9W dim




Lamp Body	CODE
	6534ETG_
	6534ESG_
	6534ECW_
	6534EAY_
	6534EHR_

plated or powder coated steel

polycarbonate | incl. white cable for

white tray otherwise black cable

### **Mounting Detail**



Cable plug with dimmer

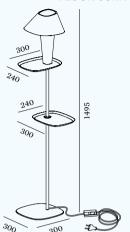
QA60 LED E27 9W dim



### **OPTIONAL**

CODE 9003E132 2700K | 800lm

CODE 2700K | 800lm 9003E132




2.0 L

□ LED QA60 max.12W | E27 plated or powder coated steel polycarbonate | incl. white cable for white tray otherwise black cable

Lamp Body	CODE
	$6542\mathrm{ETG}_{-}$
	$6542 ESG_{-}$
	$6542 {\rm ECW}_{-}$
	$6542 \mathrm{EAY}_{-}$
	6542EHR_

### **Mounting Detail**



Cable plug with dimmer



### **OPTIONAL**

QA60 LED E27 9W dim

CODE 2700K | 800lm 9003E132

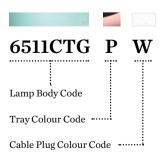
### COLOUR

### **UP YOUR LIFE**

# TG Tea Green SG Smoke Grey Tray/Mounting Detail G Light Gold Pink Copper White Cable Plug W White B B Black

**HOW IT WORKS** 

### **ARTICLE NUMBER**



### NO MORE MISUNDERSTANDINGS

### **ICONS**

LED	LED	P	Fixation Ceiling	<b>(4)</b>	Class 1 Fixture
$\Diamond$	QA60		Fixation Wall		Class 2 Fixture
•	C35	9	Fixation Floor	(1)	Cutout Round
$\boxtimes$	Surround Light	P	Polycarbonate		
	Down Light	IP20 IP23	IP Rated		

E27 and E14 lamps (bulbs) are not included

### 2nd edition, June 2017, ©Wever & Ducré® bvba.

All prices excluding VAT. They are non-binding recommended prices. The prices and terms of payment stated in the order confirmation shall apply. To all prices and all extra expenses, the seller adds the legally applicable value added taxes. Should the seller's costs increase by the time of delivery, the prices can be recalculated on a pro rata basis. Prices, terms and dates of delivery stated shall apply net ex works. Information on availability as well as delivery terms and dates are provided as a point of reference only and are not binding. Alteration or modifications according to misprints and/or typing and printing errors remain reserved. Prices are valid till the publication of a new price list. We reserve the right to make changes in price, measurements and design. Any liability for misprints excluded. The details provided in this catalogue were correct at the time of publication. They do not constitute any kind of obligation on our part and are for information only. We shall not be held liable for any discrepancies between the illustrations or descriptions given and the actual product. We reserve the right to make alterations to our products at any time. The general terms and conditions of Wever & Ducré byba shall apply to all purchases and orders. The relevant version of the general terms and conditions can be viewed at www.weverducre.com/en/Downloads.

CONCEPT, SETDESIGN & PHOTOGRAPHY LUPI SPUMA Fine Photography | VISUALISATION Rico Hofmann GRAPHIC DESIGN EN GARDE Interdisciplinary Graz

### HELLO, CAN YOU HEAR ME.

### CONTACT

## THIS ISNOT THE END

### HEAD OFFICE

### WEVER & DUCRÉ BVBA

Phone +32 51 622 650
Fax+32 51 622 695
office@weverducre.com

### WEVER & DUCRÉ AUSTRIA

showroom.at@weverducre.com

### WEVER & DUCRÉ IBERIA

info.es@weverducre.com

### WEVER & DUCRÉ NETHERLANDS

info.nl@weverducre.com

### WEVER & DUCRÉ POLAND

info.pl@weverducre.com

### WEVER & DUCRÉ RUSSIA

iiio.ru@weverducre.com

### WEVER & DUCRÉ UK

info.uk@weverducre.com

### WEVER & DUCRÉ MIDDLE EAST

office.me@weverducre.com

### REPRESENTATIVE OFFICES

### WEVER & DUCRÉ DEUTSCHLAND GMBH

Schanzenstraße 36, Geb. 234B

51063 Colog

German

Phone +49 221 13 06 496

Fax +49 221 13 06 496

office.de@weverducre.co

### WEVER & DUCRÉ SCHWEIZ GMBH

Unterlachenstrasse

6005 Luzern

Switzerland

Phone +41 44 245 84 84

Fax +41 44 245.80.9

office.ch@weverducre.com

### WEVER & DUCRÉ AB

Hårdvallsgatan 1

115 46 Stockhol

Sweden

Phone +46 70 844 84 84

office.se@weverducre.com

### WEVER & DUCRÉ INC.

133 West 19th Street, 9th Floo

office.us@weverducre.com

### WEVER & DUCRÉ ASIA PACIFIC LTD.

RM. 1413, Block A, Sea View Estate

2 Watson Road North Po

Hong Kong

Phone +852 2110 6924

Fax +852 3106 4006

office bk@woverduere eer

office on@woverduere.com

### WEVER & DUCRÉ SHOWROOM FRANCE

10, rue Pecqua

P.....

France

1110110 + 33 140299002

office.fr@weverducre.co

### WEVER & DUCRÉ OFFICE ITALY

Via Giannino Ancillotto, 15

30027 San Doná di Piave, Venezia

Italy

Phone +39 340 836442

office it@weverducre.co

